

LAS VEGAS QUILTERS

Monthly Newsletter - April 2025

Welcome to Spring, everyone.

This is one of my favorite times of the Year here in Las Vegas.

Our program for April 4th will be about Senior Safety and Crime Prevention. Our Guest Speaker is Tiffany Gasset from the Las Vegas Metro Police Department. I'm sure she will have some very informative suggestions and interesting Stories.

Retreat plans are moving right along. A little birdie told me it will be a lot of fun and well worth the cost.

I will have more information about the Tree Skirt project for the Nevada US Forest Service at the Meeting. I have had 15 people say they are interested in working on the Project.

I am also diligently working on the Accuquilt/Embroidery Train Table Runner class for July and August. Anyone can take the class. The project can be machine sewn as well as using an embroidery machine. I will have more information about the supplies and a sample in June.

Excited to see the next month's BOMs on Friday.

Remember to welcome newcomers that are at our meetings and offer to explain about the charity and projects we have ongoing. Thank you to everyone who uses their time, their stash and the abundance of guild Fabric to make all the Charity Projects for the Organizations we support. Thank you for all your wonderful contributions.

Phyllis



1	President's message
2	Programs
3	Crazy Patch Info.
4	Retreat Update
5	LVQ Block of Month
6	Membership Info.
7	Membership payments
8	Opportunity Quilts
9	Ways & Means raffle
10	For Sale Items
11	For Sale Items
12	For Sale Items
13	For Sale Items
14	Birthdays/Members
15	Charity Info.
16	Charity Info.
17	Charity Info.
18	SALE—Quilt Shop
19	Tips & Tricks
20	Free Shamrock Pattern
21	Long Arm Quilters
22	March facts
23	March Word Search

Las Vegas Quilters Guild Meeting Programs and Class Schedule For March, April and May 2025

April 4Crime Prevention and Safety for SeniorsSpring Valley Area Command Crime PreventionLVPD Specialist Tiffany Gassett

May 2 Cloth Flower Make and Take Activity Teacher Traci Leno

May 3 No Cut Quilt Block Quilt

Class Teacher Pam Kennan

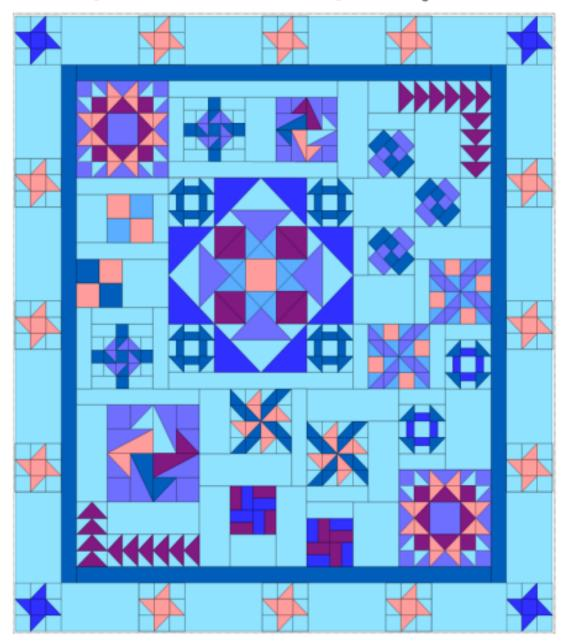


We need "you" and any volunteers to help us with providing our refreshments for our monthly meetings. Darlene McDowell would be happy to assist you of what is needed for each month. Please reach out to her and help your guild by volunteering.

Look for our sign up sheets, which are available at our sign in table at each meeting.

We are a non-profit organization and we are run by volunteers to help our guild be successful.

We thank you in advance for your support in this matter and remember you only have to sign up for a month at a time.



LVQ Block of the Month Quilt Project

Starting in February 2025 you will receive directions for making the BOM for 9 months.

If you choose to use different colors and happen to have EQ8 program, you can use my EQ8 project file to change the colors of the quilt. Also I have a blank coloring chart for you to color if you want to change colors and don't have EQ8.

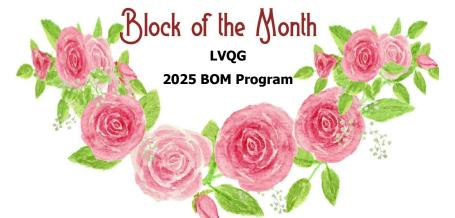
Each month bring your completed blocks for show and Tell.

Those quilters that finish the quilted and bound quilt by the January 2026 Meeting will receive a prize.

I used the acorn precision piecing solution pen on my seams to press the seams flat. There are a lot of bias seams in the quilt. It was a hinder and a help in putting the blocks together. I used no steam in pressing the blocks. Also I pressed each piece of the blocks with either Best Press or Magic-Quilting and Crafting Spray to stabilize the fabric.

Look at all those beautiful blocks made by you our members. This is our ongoing LVQG block of the month program. Are you inspired? Remember you still have time to sign up and join in on the fun. If you have any questions regarding this program, please feel free to check with Phyllis, our President....Fun Times......Good Times......







Welcome to our new members that joined the Las Vegas Guild in February. We had 4 new members join which puts our membership total at 218 members.

If you have any questions and/or concerns regarding our membership, please see Pam Sutton at our next meeting.

Teresa Campbell
Bojohnson
Víctor Lafave
Shannon Summers

A NOTE FROM LVQ MEMBERSHIP

Greetings and sewl-u-tations from LVQ Membership.

Our 2025 membership renewal period has begun. \$20 cash or check only.

Make checks payable to Las Vegas Quilters.

Renewing members <u>do not need to</u> fill out a new form UNLESS your contact information has changed.

If mailing in, send to: Las Vegas Quilters P. O. Box 36296 Las Vegas, NV 89138



A link for our membership form is located in the middle of our landing page @ lasvegasquilters.com. It looks like this:

Thank you, Pam Sutton LVC Membership Chairperson

Membership Form Click on Membership form to download the form. Mail the form with your Membership fee to the address on the form.

NEW THIS YEAR, OUR TWO 2025 OPPORTUNITY QUILTS

It's that time again to show our guild your generosity and purchase some tickets for our new Traditional and Modern Quilts. Kathie Smith will have these awesome quilts on display at each meeting for all to see. We will be raffling off both of our Opportunity Quilts at our Holiday Party in December 2025.

Remember tickets are only: **\$1.00 for 1 ticket or \$5.00 for 5 tickets** (remember our money helps our guild grow, in so many ways).



ECLIPSE " our modern" Opportunity Quilt \$1.00 for 1 ticket or \$5.00 for 5 tickets

Questions and/or concerns, please contact: Kathie Smith at <u>TKPBJ5@verizon.net</u>



Michigan "our traditional" Opportunity Quilt

\$1.00 for 1 ticket or \$5.00 for 5 tickets





If you would like to purchase tickets, please see Debi Cooper at our guild membership meetings. Get your tickets now, for your chance to win a beautiful sewing machine. It could be you taking this home during our June meeting! Only \$1.00 or \$5.00 for 6

This Spring we are giving you the opportunity to take Viking Opal 690Q with an Exclusive Sensor System Inc. various feet. Approximate value is \$1700. Tickets are 11 ea \$5.00





PFAFF IKON EMBROIDERY MACHINE FOR SALE. MACHINE IS **ONLY**: \$4000.00. **This price** includes many, many extras and machine is in like new condition.

If interested, please contact Cindy Mahoney <u>@mahoneyc</u> i@aol.com



Baby Lock Tiara Model BLTR16 priced at <u>*\$1800.00*</u> This package comes with a Tru Stitch Regulator, an Automatic Bobbin Threader, and includes several rulers and bobbins.

Reach out to Susan T. @streahy@yahoo.com for more details!





BABYLOCK ELLISIMO GOLD II.

This is a great sewing/embroidery machine and only priced at **\$3000.00** for everything. If you are on the fence regarding a used machine, then look no further! All the maintenance is up to date. This package includes: Machine with upgrades, hard suitcase that holds hoops and embroidery arm and extension table. All accessories that were originally included with machine; 4 hoops, manual, etc.

Please contact Lorraine A. @ <u>lorraineallers@yahoo.com</u> for more information.





2024 BOARD MEMBERS

Phyllis Suiter
Grace McGrath
Charlene Herbert
Pam Keenan
Mary Kate Erickson
Darleen Mast
Anna Marie-Burge
Darlene McDowell
Brenda McCarthy
Pamela Sutton
Rose Francis
Kathie Smith
Lynn Hranac
Wendy Strumwasser
Deb Cooper

General Membership Meeting <u>April 4th, 2025</u> <u>6PM to 8PM</u> 1st Friday of each Month Spring Valley Baptist Church 3135 S. Rainbow Ave. Las Vegas, NV 89146

Board Meeting



June 14th, 2025 1:00pm at Yakety Yak Retreat House 6150 West La Madre Way Las Vegas 89130 Julie Yax, hostess (702-299-5672)

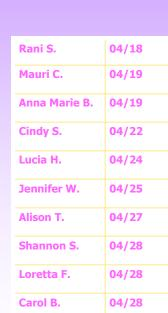
Contact Us

Website (click address): https:// www.lasvegasquilters.com/ email: lvqwebmaster@gmail.com Emails will be forwarded to correct respondent. Write: Las Vegas Quilters P.O. Box 36296 Las Vegas, NV 89133



Happy Birthday to all of our April/Easter members:

-		
Julianne Y.	04/01	
Charlen H.	04/03	
Patty W.	04/03	Rani
Isis H.	04/04	Mau
Gwenna F.	04/08	Anna
Karen M.	04/10	Cind
Francine B.	04/11	Lucia
Rosemarie	04/15	Jenn
Glenda M.	04/17	Aliso
	,	Shar





Sunshine by Wendy

Cards of encouragement and well-wishes are sent to members that we know are going through difficulty (i.e., surgery, grief, etc.), as well as birthday greetings via email.



If you know of anyone who could use encouragement, or whose birthday we missed, please contact me at <u>madamquiltprez@aol.com</u>

Wendy has asked if any member hears anything about another member that they feel possibly just needs a special note sent, phone call, etc., please reach out to her and she would be more than happy to take care of this for you.

NEWSLETTER

If you have news, tips, articles, or advertisements you'd like to share, please send them to The deadline for articles is the 23rd of each month. Rosemarie Francis at <u>happyquiltero318@gmail.com</u>

Advertising Rates: Full Page \$50.00 Quarter Page \$12.50 Half Page \$25.00 Business Card \$ 5.00 Members have 1 free ad/ year

Checks should be made payable and mailed to: Las Vegas Quilters Guild, P.O. Box 36296, LV, NV 89133

NOTE: All members may place one business card size ad for free, once every 12 months, for personal or business purposes.

Ongoing Charity Opportunities

"GIVE WITH AN OPEN HEART"

CHARITY OF THE QUARTER, coming for Q2 2025

Teaching Girl Scouts to Sew

LVQ Guild liaison: Pam Keenan

(see Programs article for details)

* Baby Charities / First Choice Pregnancy Center

Flannel receiving blankets, burp cloths items made with yarn (afghans, hats, booties, etc)

* Dog Beds

Beds for all sizes of dogs stuffed with quilting fabric scraps, batting and all things soft.

* Fisher House

Pillowcases and lap-sized quilts-48" to 70"

* NICU / Valley Hosptials

Isolate covers measuring between 30" square up to 40" square to protect the babies' eyes from the bright hospital lighting.

* Project 150 (for homeless or at-risk teens) - <u>NOW FOCUSING FOR DONATIONS</u> <u>IN FEBRUARY, MAY, AUGUST AND NOVEMBER. Watch for details.</u>

Monetary donations or fast food restaurant gift cards, gently-used clothing, new socks,

travel-sized toiletries from your travels, menstrual supplies, nutritious snack and food items

Thank you for your continued generosity with all of our Charity endeavors. You are appreciated.



Sincerely, Mary-Kate Erickson, LVQ Charity Coordinator

As you can see, the heart rests in the center of the palm. The Heart-in-Hand symbol represents **Charity given with an open heart.**

CHARITY CONTACTS

Lead / Coordinator

Mary-Kate Erickson

EricksonMK@Gmail.com

*QUARTERLY CHARITY -(postponed to Fall)

"Quilts of Valor" - Barbara Italiano

<u>"BABY" CHARITIES</u> (ALL things "baby) Barb Shell

FISHER HOUSE (Pillowcases and Lap Quilts) Felicia Cormier

<u>NICU and PEDIATRICS</u> Mary-Kate Erickson, assisted by Grace McGrath

PROJECT 150 (Teens) - Food Gift cards & Snacks Krystal Hosmer

DOG BEDS for VARIOUS SHELTERS

(Scraps for Dog Beds + Beds themselves) Julianne Yax

MANY HANDS MAKE LIGHT WORK

MONTHLY CHARITY EVENT

In an attempt to work through our Guild stash of quilt tops, donated UFOs and other things fabric, we continue to gather to work on a variety of projects. Sometimes we will be prepping projects and other times we will be sewing.

PLEASE SAVE THE FOLLOWING DATES and join us as your schedule allows.

- Wednesday, April 2, 2025, SEWabilities, 10:30 am - 3:30pm
 Project focus: Multiple projects—pillowcases, cooling neck wraps, stuffed animals in-the-hoop
- May—dark due to Retreat
- Sunday, June 8, 2025, Yakety Yax Creative Haven, LLC, 12:30—4:30 pm

NOTE: In 2025, every 2nd Sunday of "even" months we will meet at Yakety Yax Creative Haven, LLC.

R.S.V.P. to Julie, (702) 299-5672 THANKS FOR YOUR SPONSORSHIP, Julie!



CHARITY / OUTREACH

ACCOMPLISHMENTS

THANK YOU for donating to our Charity partners!

In March, we donated to and helped the following Charities:

First Choice Pregnancy Center - 1 afghan, 1 crocheted Christening dress and bonnet

Fisher House - 81 pillowcases, 19 lap quilts and 2 XL lap quilts

NICU / Pediatrics - 13 NICU quilts to Centennial Hills and Mountain View Hospitals and 1 Pediatric quilt to Sunrise Hospital

Pet Rescues – 19 pet beds to Rescued Treasures Cafe

Project 150 - misc food, snacks etc.

As always, your generosity is appreciated.

KEEP YOUR DONATIONS COMING!

ANY QUESTIONS? PLEASE CONTACT:

Mary-Kate EricksonMK@GMail.com



The Quilted Dragon Quilt Shop in Pahrump

2890 Yucca Terrace Ave Pahrump NV 89048



After 25 years the Quilted Dragon has decided it's time to liquidate all of our stock by reopening the shop and marking down everything by a MINIMUM of 50% (fabric 1 yard minimum). We will be open to the public 3 days a month until everything is gone.

We will be open from 9 a.m. to 4 p.m. on: March 1, 2 & 3 - April 12, 13 & 14 - May 3, 4, & 5 – June 7, 8, & 9 July 5, 6, & 7 – August 2, 3, & 4 – September 6, 7, & 8

NO APPOINTMENTS NECESSARY



LIST OF LONG-ARM QUILTERS

Barbara Italiano: 760-703-9503, 7275 Quaking Aspen St LV 89149, bitaliano@prodigy.net Bess Navalta: 702-883-6331, Henderson, www.sewsimplyguilting.com Brenda Varney 702-326-5357 6120 Cocktail Dr Las Vegas Chris Meeks: 614-209-9490, 197 Lynbrook St Henderson Christmas Goose: 702-877-1158, 2988 So Durango Dr STE 109 Cindy Salerno 310-850-0225 7744Painted Sunset Dr LV 10s4cbs@centurylink.net Donna DeLaricheliere: 702-269-2059, 1128 Hidden Mist St Henderson DP's Longarm and Embroidery 702-561-2017 5036 Whistling Acres Ave, LV Emma Murphy N. Las Vegas redponyquiltco@gmail.com or www.redponyquiltco.com Gina Fiddes: 702-741-4040, 7021 Villada St NLV Helene Levy The Urban Quilter, 207-838-4422 9599 W. West Charleston Blvd #1115 LV Heidi Aker: 702-606-6146 Kim Swatek: 702-218-3046, 4258 Country Glenn Cir NLV Lin Zhao: 702-450-0855, 231 Eldorado Ln LV Linda Natale: 702-378-1523, 10225 West El. Campo Grande, LV Lorraine Allers: 951-317-8443, 2505 Rock Pigeon Ave, NLV Marky Brown Qt Quilting, 806-681-2171, 3313 Heatherdale Ct.89108 facebook@gt.guilting Marlin Williams: 714-231-3409, 209 S Stephanie St #B178, Henderson Melissa Bonilla: 805-404-3965, 931 Cedar Cliff Ave LV Nancy Owens: 702-845-3667, 164 Deanna Wy, Henderson Nannett Jordan: 850-508-2846, 80 Fox Crossing Ave, NLV Sandra Jimenez-Andres: Honeysuckle Designs 405 Winter Breeze Ave. N.L.V. 971-396-9502 ssjimenez200@gmail.com Silver State Stitcher: 725-296-0092 1000 Nevada Way #107 Boulder City Vicki Ruebel: 702-640-0057, 2475 West Cheyenne LV (The Orchid Owl)

BINDING SERVICES


<u>Darlene Liuska</u> 702-858-8275 If you are in need of binding services, please call Darlene and she will be happy to quote you on her work. Darlene sews all her bindings by hand and offers a great service.



HELLO SEWING on how to make hanging towels:

We seem to never have enough of these...Enjoy!! Click on the picture below for free instructions.





ORANGE BETTIE



tO

									- 0)ate	-								
APRIL						6	`				3			-	L				
ARBOR DAY			6	*		6	/	/			Ľ	~		7	5	F			
ARIES			-			2		-			£	-	2				9		
BASEBALL		1	N				1	2	2	1	Ę١	9	١.		0		-		
BLOSSOMS			4	2	1		Ľ		リ	"	Ч	J	٦		5		d	λ	
DAFFODIL		1		1		11			_	×	M	*.	P	k	5		9		
DAISY		L	_		~		W	N		2	1			Ľ	2				
DIAMOND					•	2	V	m		2				2	/	(6		
EARTH DAY																_	_		
EASTER	1			D S															
FOOL'S DAY	1	1	/oci di	irec	lary tio	/wo	nclu	in Idir	the to b	s gr	id.	Lo	ok f	for I di	the	an i	n ai Iv	II	
GARDENING	1.																7.		j
GREEN	N	R	т	z	к	F	x	т	1	в	U	G	т	v	т	A	1	с	S
KITE	E	к	s	0	z	м	w	A	J	м	A	I	L	u	N	s	т	A	U
POETRY	E	Е	н	۷	т	в	в	u	в	т	к	s	т	Ν	L	Е	х	I	N
FOE INT	R	Ρ	0	E	Т	R	Y	R	P	P	Q	1	E	Q	R	1	н	N	S
					R		E	U	N	Y	z	Q	м	в	Q	R	Р	z	н
RAIN	G	J	W						3.0			~	1.0	~					
RAIN RENEWAL	G K	J K	E	R	н	L	в	s	V	S	A	Q	ĸ	0	A	A	ĸ	S	I
	ĸ	JKAW	E R S	RIA	H L V	L Y P	BX	SYA	V C D	SNS	A W W	RP	K	_	AOR	ALY	K O	SSX	I N F
RENEWAL		JKAWZ	E R S Y	R I A S	H L V I	L Y P A	B X W D	S Y A D	V C D Z	SZSS				A	_		L		E
RENEWAL	K I E		E R S Y U	30.5	H L V I I	L Y P A P	-	_	z	s	W	P P	B T	A	RQ	F	L A	X Q	E
RENEWAL SHOWERS SPRING	K I E Q	z	Y	s	H L V I A	A	D	D	z	SS	W	P P	B T	A	RQ	F	L A	X Q	E L A
RENEWAL SHOWERS SPRING SPROUTS SUNSHINE	K I E Q Z D V	Z J	Y U O U	S Y M N	I I A X	A P I R	D Y	DH	Z X R Z	S S N M E	W P E N B	P P R Y B	B T C O I	A O S A U	RQRYG	F Q D K	L A F N A	X Q R I D	E A W E
RENEWAL SHOWERS SPRING SPROUTS SUNSHINE TAURUS	K I E Q Z D V C	Z J N Y I	Y U O U S	S Y M N H	I A X K	A P I R N	D Y D B A	D H T R	Z X R Z R	S S N M E T	W P E N B F	PRYBN	B T C O I Y	A O S A U O	RQRYGT	FQDKG	LAFNAB	X Q R I D Y	ELAWEN
RENEWAL SHOWERS SPRING SPROUTS SUNSHINE TAURUS TAXES	K I E Q Z D V C C	Z J N	Y U O U	S Y M N	I A X K A	A P I R N R	D Y D	D H T	Z X R Z	S S N M E	W P E N B	P P R Y B	BTCOIYY	A O S A U	RQRYG	F Q D K	L A F N A	XQRIDYR	ELAWENE
RENEWAL SHOWERS SPRING SPROUTS SUNSHINE TAURUS TAXES THAW	K I E Q Z D V C	ZJNYIN	Y U O U S	S Y M N H G	I A X K	A P I R N R S	D Y D B A D	DHTRAE	ZXRZRNX	SSNMETIK	WPENBFN	PPRYBNG	B T C O I Y	AOSAUOU	RQRYGTB	FQDKGSU	LAFNABWK	XQRIDYR	ELAWENER
RENEWAL SHOWERS SPRING SPROUTS SUNSHINE TAURUS TAXES	K I E Q Z D V C C U	Z J N Y I N H	YUOUSWL	S Y M N H G P	IAXKAP	A P I R N R	D Y D B A D T	DHTRAEL	ZXRZRN	S S N M E T I	WPENBFNN	PRYBNGT	BTCOIYYB	AOSAUOUD	RQRYGTBD	FQDKGS	LAFNABW	XQRIDYRZ	E L A W E N E R Y
RENEWAL SHOWERS SPRING SPROUTS SUNSHINE TAURUS TAXES THAW	K I E Q Z D V C C U Q	Z J N Y I N H	YUOUSWL	SYMNHGPP	IAXKAP	APIRNRSS	D Y D B A D T	DHTRAELE	ZXRZRNXH	S S N M E T I K S	WPENBFNNH	PRYBNGT	BTCOIYBO	AOSAUOUDO	RQRYGTBD	FQDKGSU	LAFNABWKD	XQRIDYRZAU	ELAWENERY

PEEPS RICE KRISPIES TREAT



Ingredients

- 40PEEPS® Marshmallow Chicks (Assorted Colors)
- 4 TBS butter
- Sprinkles (optional, but encouraged)
- 4 cupsKellogg's® Rice Krispies® Cereal

In large saucepan melt butter over low heat. 2. Add PEEPS® Marshmallow Chicks and marvel at their puffiness until they are completely melted. *Do not stir yet! 3. Remove from heat and add Kellogg's® Rice Krispies® Cereal. 4. Gently fold cereal into PEEPS® Marshmallow until it's evenly coated and swirl together. 5. Coat 11 x 8 x 2-inch pan with cooking spray (trust us.) Evenly press mixture into the pan. 6. If you have sprinkles, add them! 7. Allow to cool completely then cut into 2-in squares. Or get wild with cookie cutters! 8. Take a picture of those beautiful treats and share them with us! @kelloggsricekrispies and @PEEPSBRAND Note: Use extreme caution when heating PEEPS® Marshmallow; they may be hot. Handle with care. ALTERNATIVE MICROWAVE DIRECTIONS: 1) In four separate microwaveable bowls, add 10 PEEPS® Marshmallow Chicks of each color with one tablespoon of butter. 2) Microwave for 30-45 seconds and marvel at their puffiness until they are completely melted. 3) Remove from the microwave and add 1 cup of Kellogg's® Rice Krispies® Cereal to each bowl. 4) Gently fold cereal into PEEPS® Marshmallow until it's evenly coated. 5) Coat 11 x 8 x 2-inch pan with cooking spray (trust us.) Spoon dollops of each color into the pan making sure to not overlap colors. 6) Once all colors are added, gently pat down to form an even layer. 7) If you have sprinkles, add them! 8) Allow to cool completely then cut into 2-in squares. Or get wild with cookie cutters! 9) Take a picture of those beautiful treats and share them with us! @kelloggsricekrispies and @PEEPSBRAND Note: Use extreme caution when heating PEEPS® Marshmallow; they may be hot. Handle with care.