Presidents Chat

Ladies, I'm wishing you a wonderful fall season! Can you believe it the year is three fourths over? Our Holiday party is just around the corner.

Nancy Barnhard came up with a fabulous idea for helping us continue to be welcomed at Senior Expos around the Valley to help promote our Opportunity Quilt. During the Senior Expo, for 4 hours we are there, they have a raffle once an hour for a grand prize. We thought if we could have members donate table runners for the Senior Expos to raffle and still use the donated mug rugs to be given out at our table, thanking people for buying a ticket. Anyone willing to donate a table runner please bring it to the meetings for Nancy and John to take to the Senior Expos. Thank you, Nancy and John for doing a fabulous job of showing up at the Senior Expos. Also, a shout out goes to Patricia Hart for showing the Opportunity Quilt and getting donations at Aliante, Sun City.

Also, Thank you to Kathie Smith and Lorraine Allers for stepping up and offering to make our 2025 Opportunity Quilt and taking on this task. This is great for us to have a head start on our next years Opportunity Quilt. Kathie and Lorraine may have our newest ready to reveal at our Holiday Party, that would be awesome as we can not wait to see it and start purchasing tickets. Thank you.



Kitchen Tip:

Wrap your vegetables in aluminum foil before you put them in the refrigerator. They can last up to 4 weeks to keep them fresh.

Hugs, Janis



| President Chat: | 1 |
|------------------------------|---------------|
| Progams: | <u>2</u> 3 |
| Program Class descriptions: | 3 |
| Membership Info: | 4 |
| Opportunity Quilt: | 5 |
| Birthday/Membership Info: | 6 |
| Ways and Means: | 7 |
| Charity Information: | 8 |
| Charity Information: | 9 |
| Charity Information, | 10 |
| Charity Information, cont'd: | 11 |
| Membership Info: | 12 |
| Retreat Save the date: | 13 |
| Spotlight Quilt: | 14 |
| Longarm Quilters: | 15 |
| Member Project/Quilt | 16 |
| For Sale Items: | 17 |
| October Dessert: | 18 |
| Octobr Facts: | 19 |
| October word search: | 20 |

PROGRAM INFORMATION 2024

October 4th: Meeting

Strip Roll Game with Spring Fabrics

October 5th: SEW DAY—Many Moons class with Jen Wagner

pattern purchase required, see pages below for supplies, kit list, etc., for class

November 1st: Meeting

Quilter's Will and Bequests with Mary Kate

November 2nd: SEW DAY—Legit Kits class with Becky Sanford

see pages below for supplies, kit list, etc. for class

December 6th: NO MEETING—Holiday Party

Los Prados Golf Club Time: 6—9 pm











<u>SATURDAY OCTOBER 5, 2024</u> - "Many Moons" with Jen Wagner

Technique:

Description from a recent class at a local shop: "While curves are intimidating for many quilters, this modern quilt pattern makes piecing curves simple! The smaller quilt is the same as the larger version but made using smaller blocks. Stitching curves in the larger size option is the best size for late beginner to intermediate quilters. It is more challenging to make the smaller version which is for late intermediate quilters

Class fee: \$22 (Pattern purchase from instructor + \$10 to cover room rental).

Time and location: Instruction from 10:00 am—3:00 pm, with a pot-luck lunch @ Spring Valley Baptist Church

SATURDAY, NOVEMBER 2, 2024 - Legit Kits "Hazy Hills"

Techniques: making, organizing, and completing a Legit Kits masterpiece.

Any beginner or advanced Paper Piecer will learn how to piece quickly and accurately in a revolutionary approach to Foundation Paper Piecing (FPP). Certified instructor demonstration will cover how to cut the fabric for each piece, join sections, and assemble blocks.

There are no y-seams or curved piecing, only straight lines! Upon class completion, each participant will be able to tackle any of the Legit Kits stunning art quilts with confidence and will receive a coupon code towards any future Legit Kits purchase.

Legit Kits kit and certified instructor fee: \$90 total. Purchase the discounted Hazy Hills kit retails for \$50, (instead of \$89). Kit includes 40 different cuts of Robert Kaufman Kona Solids, color maps, fabric lists, a magnet, assembly guides, and the full pattern printed on foundation paper. \$30 per student. Limited to 20 students.

Time and location: Instruction with certified Legit Kits instructor is from 10:00 am—1 pm, with self-guided sewing until 3:30 pm. @ Spring Valley Baptist Church

SATURDAY, JANUARY 4, 2025—Class TBD

Class fee: \$10 to cover room rental.

Time and location: Instruction from 10:00 am—3:00 pm, with a pot-luck lunch @ Spring Valley Baptist Church



2024 Opportunity Quilt

Remember to bring your money to purchase tickets for our 2024 beautiful Opportunity Quilt. Janis S. will have this awesome quilt on display at each meeting for all to see. We will be raffling off our Opportunity Quilt at our Holiday Party on December 6th. Remember tickets are only:

\$5.00 for 6 tickets or \$1.00 for 1 ticket

(remember our money helps the guild grow, in so many ways.



Questions, please contact:

Janis Schoen at the email below:

jschoen1077@gmail.com

Also, if you have any suggestions as to where we may promote & show our opportunity quilt, please let Janis know. Thank you!

October 2024 Volume 18 Issue 10

2024 BOARD MEMBERS

President Janis Schoen
Vice President Sharon Melpolder
Secretary Grace McGrath

Treasurer Pam Keenan

COMMITTEE CHAIRS

Charity Mary Kate Erickson
Hospitality & Pat Vatthauer

Refreshments

Membership Pamela Sutton
Newsletter Rose Francis
Opportunity Quilt Kathie Smith

Assistant Lorraine Allers
Programs Lynn Hranac
Retreat MK Erickson & Grace Mc Grath
Sunshine Tyler Janes
Ways & Means Deb Cooper

General Membership Meeting
October 4th:

6PM to 8PM
1st Friday of each Month
Spring Valley Baptist Church
3135 S. Rainbow Ave.
Las Vegas, NV 89146
6:00PM— 8:00PM



Board Meeting October 20th @ 1:00pm Janis's House

Contact Us

Website (click address): https://

email: lvgwebmaster@gmail.com

www.lasvegasquilters.com/

Emails will be forwarded to correct respondent.

Write: Las Vegas Quilters P.O. Box 36296 Las Vegas, NV 89133



Happy Birthday to our October members:

| Denice H. | 10/02 |
|-------------|-------|
| Pat B. | 10/03 |
| Veronica H. | 10/03 |
| Barbara S. | 10/06 |
| Grace Mc G. | 10/08 |
| Elise B. | 10/15 |
| Suzanne B. | 10/16 |
| Dianne J. | 10/16 |
| Janis S. | 10/23 |
| Hope W. | 10/29 |
| Jane W. | 10/30 |



Sunshine by Tyler Janes

Cards of encouragement and well-wishes are sent to members that we know are going through difficulty (i.e., surgery, grief, etc.), as well as birthday greetings via



If you know of anyone who could use encouragement, or whose birthday we missed, please contact me at tylercjanes@yahoo.com

Tyler has asked if any member hears anything about another member that they feel possibly just needs a special note sent, phone call, etc., please reach out to her and she would be more than happy to take care of this for you.

NEWSLETTER

If you have news, tips, articles, or advertisements you'd like to share, please send them to The deadline for articles is the 23rd of each month. Rosemarie Francis at happyquiltero318@gmail.com

Advertising Rates: Full Page \$50.00 Quarter Page \$12.50 Half Page \$25.00 Business Card \$ 5.00 Members have 1 free ad/ year

Checks should be made payable and mailed to: Las Vegas Quilters Guild, P.O. Box 36296, LV, NV 89133

NOTE: All members may place one business card size ad for free, once every 12 months, for personal or business purposes.

Ways & Means has a great Collection for you this time. As you can see it will include numerous goodies to enhance your sewing experience. As the months go on more and more goodies will be added to make it even better. The items listed below are only the beginning. I will not be selling tickets at the October meeting, so save your \$\$ for November if you want a chance to take home these handy-dandy items. Tickets will also be sold at the dinner in December.

BACK TO BASICS

We are putting together a collection of goodies that will enhance your sewing experience. It includes, but not limited to, the following:

- 20" Ruler holder
- Red, White and Blue fabric including an American Beauty BOM with backing fabric
- June Tailor sleeve board
- Issue 29 of Quiltfolk Magazine
- 14"x14" Riley Blake Design Board
- 24 piece Golden State 10 Karat Mini-Jewel Batik Stack
- 12"x18" Wool Pressing Mat
- 12"x18" Fiskars Cutting Mat
- Madame Sew Rotary Cutter Case
- Euro Steam Evolution Iron
- ORG Iron Caddy & Board Holder & an Ironing Board





Tickets as usual, \$1 or 6 for \$5





Ongoing Charity Opportunities

"GIVE WITH AN OPEN HEART"

CHARITY OF THE QUARTER, September, October and November 2024:

"Las Vegas Valley Girl Scout Camp"

LVQ Guild liaison: Pam Keenan

* Baby Charities / First Choice Pregnancy Center

Flannel receiving blankets, burp cloths items made with yarn (afghans, hats, booties, etc)

* Dog Beds

Beds for all sizes of dogs stuffed with quilting fabric scraps, batting and all things soft.

* Fisher House

Pillowcases and lap-sized quilts—48" to 70"

* NICU / Valley Hosptials

Isolate covers measuring between 30" square up to 40" square to protect the babies' eyes from the bright hospital lighting.

* Project 150 (for homeless or at-risk teens)

Monetary donations or fast food restaurant gift cards, gently-used clothing, new socks, travel-sized toiletries from your travels, menstrual supplies, nutritious snack and food items

Thank you for your continued generosity with all of our Charity endeavors. You are appreciated.

Sincerely,

Mary-Kate Erickson, LVQ Charity Coordinator



As you can see, the heart rests in the center of the palm.

The Heart-in-Hand symbol represents

Charity given with an open heart.

CHARITY CONTACTS

Lead / Coordinator

Mary-Kate Erickson

EricksonMK@Gmail.com

*QUARTERLY CHARITY Sept—Nov

"Las Vegas Valley Girl Scout Camp" - Pam Keenan

"BABY" CHARITIES (ALL things "baby)

Barb Shell

FISHER HOUSE (Pillowcases and Lap Quilts)

Felicia Cormier and Joan Marsh

NICU and PEDIATRICS

Mary-Kate Erickson, assisted by Grace McGrath

PROJECT 150 (Teens) - Food Gift cards & Snacks

Ruthie Kerr, assisted by Krystal Hosmer

DOG BEDS for VARIOUS SHELTERS

(Scraps for Dog Beds + Beds themselves)

LOOKING FOR ONE MORE ADD'L HELPER



In an attempt to work through our Guild stash of quilt tops, donated UFOs and other things fabric, we continue to gather to work on a variety of projects. Sometimes we will be prepping projects and other times we will be sewing.

PLEASE SAVETHE FOLLOWING DATES and join us as your schedule allows.

- Thursday, Nov. 21, SEWabilities, 10:30am—3:00pm
 Project focus Beanbag Phone, Tablet and Laptop supports, for Fisher House and Project 150
- Sunday, Dec. 8, Christmas Goose, 12:30pm—3:45pm
 Project focus: Pillowcases for Fisher House and Kit-making for QOV

READYOUR BMAIL FOR UPDATES!

CHARITY / OUTREACH ACCOMPLISHMENTS

THANK YOU for donating to our Charity partners!

In September, we donated to and helped the following Charities:

Girl Scout Camp, Camp Frias– 3 quilts for beds at Camp Frias, Lincoln County

First Choice Pregnancy Center –150 fabric balls, 10 burp cloths and 1 receiving blanket

Fisher House – 7 lap quilts and 4 pillowcases

NICU - 13 NICU isolate quilts and 3 pillowcases for Pediatrics

Project 150 – Miscellaneous toiletries, clothing & snacks

Vegas Valley Animal Rescues – 88 fabric balls to Cat Café, 20 pet beds to Street Dogs, 15 pet beds to Pawtastic and 29 pet beds to Pawsitive Difference

As always, your generosity is appreciated.

KEEP YOUR DONATIONS COMING!

ANY QUESTIONS? PLEASE CONTACT:

Mary-Kate EricksonMK@GMail.com

CHARITY CORNER

Join us Sunday, October 27, 2024 at Christmas Goose on Durango from 12:30-3:45

We will be sorting Patriotic Fabric and making kits for our Q1 2025 Charity of the Quarter—Quilts of Valor.

All fabric will be provided. Bring a cutting mat and rotary cutter. If you prefer to sew, bring a machine and basic sewing supplies to sew pillowcases for Fisher House and the Sunrise Hospital Pediatric ward.

THANK YOU!



LAS VEGAS QUILERS MEMBERSHIP WELCOME TO:

Nena Alvarado

Karon Ballance

Gwenna Fierro

Jennifer Hammond

Patricia Hungate

Michelle Lang

Diana Losch

Pamela Marmar

Jan Rogers

Janet Eileen Stanek

Belated Happy September Birthdays to

Jennifer Hammond, Diana Losch, Paniela Sutton, Jessica White



SETS OF FIGURES. 123456789012345 12345678923456 12345678923456 12345678923456

LVQ MEMBERSHIP STATS

坐 坐 坐 坐 坐

Current roster count: 191

Average monthly attendance

(includes guests):

2023 June-Sept: 70

2024 June-Sept: 82

| LAS VEGAS Q | UILTERS MAY | 2025 SEW M | UCH FUN REGIST | TRATION FORM |
|---|---------------------|--------------------|----------------------|---|
| Name You Would Like or | ı Your Nametag (1 | print please) | | |
| Address | City | | Zip | _ |
| Cell Phone #: | | | | |
| I will be retreating with: R | | | | |
| Emergency Contact: | | Phone# | - | |
| | ne members of Las | s Vegas Quilter | s & Retreat Organize | ers for Retreat, any situation h Fun" Retreat |
| Signature: | | Date: | | (20) |
| 1784H | | | | |
| Are you a current member | of LVQ?YE | S_NO | | |
| \ \ \ \ \ \ \ \ \ \ \ \ \ \ \ \ \ \ \ | ırn this form and r | retreat fee of \$6 | | ach participant must have a nd \$80 for non-members so |
| NOTE: If you the Retre | at participant no | and to cancel for | or any reason it is | your responsibility to sell |
| your space on your own | | | | V 1 12 121/ / W |
| 100 | | | | 1 |
| Pay with cash or check in please) with a completed in | | | ole to Las Vegas Qu | ilters (NO abbreviations, |
| Sew Much Fun Retreat, G | race McGrath, 33' | 7 Shimmering l | Moon Street, Hender | son, Nevada 89015 |
| Signature | | Date | | |
| HOTEL BOOKING LIN | <u>K:</u> | | | |

https://www.wyndhamhotels.com/laquinta/st-george-utah/la-quinta-st-george/rooms-rates?&checkInDate=05/05/2025&checkOutDate=05/10/2025&groupCode=LASQ525

La Quinta Inn & Suites by Wyndham 91 E 2680 S | St. George, Utah 84790

Please contact the Retreat coordinator(s) at LVQRetreatChairs@GMail.com, with any questions
Payment must be received no later than 11:59 pm, Saturday, February 8, 2025



Hello, so do you ever have projects that you would like to share? Better yet how about spotlighting it in our Newsletter? Please send any project that you just can't believe you made and are in love with. It is the best project yet and you want to share it, it does not have to be a quilt, it can be any type of project that you just love and want to share with us. So let's get these projects going....

Each month we will spotlight a few of your favorites that we have received from our mem-

bers. If you do not see your project, don't worry as it may show up in a different months newsletter.

Please post with your picture:

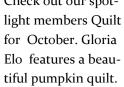
Name of Project:

Completed by:

Email to: <u>lasvegasquilt-</u> quildprojects@gmail.com

Check out our spotfor October. Gloria Elo features a beau-

Here we go: Note from Gloría:



"Since I had to make one block each, I went ahead and made 2 Quilts at the same time. The Quilt was machine appliquéd and machine quilted by me. (Gloria)

NAME OF PROJECT: The Great Pumpkin Quilt COMPLETED BY: Gloría E.



LIST OF LONG-ARM QUILTERS

Barbara Italiano: 760-703-9503, 7275 Quaking Aspen St LV 89149, bitaliano@prodigy.net

Bess Navalta: 702-883-6331, Henderson, www.sewsimplyquilting.com

Brenda Varney 702-326-5357 6120 Cocktail Dr Las Vegas

Chris Meeks: 614-209-9490, 197 Lynbrook St Henderson

Christmas Goose: 702-877-1158, 2988 So Durango Dr STE 109

Cindy Salerno 310-850-0225 7744Painted Sunset Dr LV 10s4cbs@centurylink.net

Donna DeLaricheliere: 702-269-2059, 1128 Hidden Mist St Henderson

DP's Longarm and Embroidery 702-561-2017 5036 Whistling Acres Ave, LV

Emma Murphy N. Las Vegas redponyquiltco@gmail.com or www.redponyquiltco.com

Gina Fiddes: 702-741-4040, 7021 Villada St NLV

Heidi Aker: 702-606-6146

Kim Swatek: 702-218-3046, 4258 Country Glenn Cir NLV

Lin Zhao: 702-450-0855, 231 Eldorado Ln LV

Linda Natale: 702-378-1523, 10225 West El. Campo Grande, LV

Linda Spector: 702-908-9761, 5300 E Desert Inn Unit 227

Lorraine Allers: 951-317-8443, 2505 Rock Pigeon Ave, NLV

Marky Brown Qt Quilting, 806-681-2171, 3313 Heatherdale Ct.89108

Facebook @qt.quilting

Marlin Williams: 714-231-3409, 209 S Stephanie St #B178, Henderson

Melissa Bonilla: 805-404-3965, 931 Cedar Cliff Ave LV

Nancy Owens: 702-845-3667, 164 Deanna Wy, Henderson

Sandra Jimenez-Andres: Honeysuckle Designs 405 Winter Breeze Ave. N.L.V.

971-396-9502 ssjimenez200@gmail.com

Silver State Stitcher: 725-296-0092 1000 Nevada Way #107 Boulder City

Vicki Ruebel: 702-640-0057, 2475 West Cheyenne LV (The Orchid Owl)

BINDING SERVICES

<u>Darlene Liuska</u> 702-858-8275, If you are in need of binding services, please call Darlene and she will be happy to quote you on her work. Darlene sews all her bindings by hand and offers a great service.





October 2024 Volume 18 Issue 10







The Arrow Judy 101 sewing cabinet allows you to sew in any position, with the adjustable height hydraulic airlift mechanism.

The Judy accommodates sewing machines up to 20-7/8" wide (left to right), 11-3/8" deep (front to back), 13" tall, and 55 pounds.

Specifications:

Open dimensions: 50-3/4 x 17-1/4 x 29-1/2 inches

Weight: 63 pounds

Color: white

Glenda is also selling some accuquilt dies, of which some are still new and in the original packaging. If you are interested, please contact Glenda at the email below.

Contact: Glenda Marsh @glendel2@gmail.com

FOR SALE:

Machine purchased on 1-24-2023, Serviced in March 2024. has only 45 hours of sewing. Asking \$4,000 or OBO.



Contact Beth Gribbin at beth1boyer@hotmail.com

Toffee-Pumpkin Pie Bars

Found: A tasty, easy pumpkin dessert recipe that's perfect for your next partyl

By BHG Test Kitchen Updated on October 26, 2022

Prep Time: 30 mins Bake Time: 50 mins Total Time: 1 hr 20 mins

Servings: 32 Yield: 32 bars

Ingredients

1 recipe Ginger Crumb Crust

115 ounce can pumpkin

1/4 cup packed brown sugar

11/4 teaspoon ground cinnamon

¼ teaspoon ground ginger

1/4 teaspoon salt

1/4 teaspoon ground cloves


4 eggs, lightly beaten

11/4 cup half-and-half or light cream

1/2 cup toffee pieces

1 cup chopped pecans, toasted

Caramel-flavor ice cream topping (optional)



Directions

Step 1

Preheat oven to 375° F. Line a 13×9 —inch baking pan with foil, extending the foil over the edges of the pan. Lightly grease foil. Press the Ginger Crumb Crust evenly and firmly onto the bottom of the prepared pan; set aside.

Step 2

For filling, in a large bowl combine pumpkin, brown sugar, cinnamon, ginger, salt, and cloves. Add eggs; beat lightly with a fork until combined. Gradually add half-and-half; stir just until combined. Pour filling into crust-lined pan.

Step 3

Bake for 40 to 45 minutes or until a knife inserted near the center comes out clean. Sprinkle top with toffee pieces and pecans. Cool in pan on a wire rack.


Step 4

Using the edges of the foil, lift the uncut bars out of the pan. Cut into bars. Cover and chill within 2 hours. If desired, drizzle with caramel topping just before serving.

Ginger Crumb Crust ar, and 1/4 combined.

In a medium bowl combine 3 cups crushed gingersnaps (13 oz.), 1/4 cup sugar, and 1/4 cup all-purpo flour. Add 1/2 cup melted butter and stir until well combined











Kippur Cosmos & Marigold
October Flowers



Halloween



Opal Birthstone

Cinnamon Roll Day





Breast Cancer Awareness Month



Astrology Signs



National Popcorn Month

Autumn Season

th Month Octopus
of The Year Day



MADEWITHHAPPY.COM





Lynbrook Community

Craft Fair

November 2nd

11:30-2:30

Lynbrook Community

Center in Quad 3

Gate open on Northside
off Farm Rd between Decauter and Bradley



